





UCR School of Medicine

Emma Girard, Psy.D. Preschool 0-5 Programs (951) 358.6895 <u>EIGirard@rcmhd.org</u> 3rd Biennial University of Iowa PCIT Tune-Up



Praise & Thank You

- UC Davis PCIT Training Center: Susan Timmer, PhD
- School Districts & Teachers
 - Riverside USD
 - Jurupa USD
 - Lake Elsinore USD
 - Nuevo USD
- Our PCIT children & families that demonstrated behavior change and generalization to the school setting!

- TCIT Coaches
 - Anna Loza Jeanne Jackson
 - Brenda Palacios Rachel Douglas
 - Isabel Santilli Starr Ramirez
 - Dinery Egan Emma Girard
 - Zulma Espinoza
- Research & Evaluation Team
 - Suzanna Juarez-Williams
 - Sona Ardeshna, MPH,CHES
 - Desiree Despues, PhD
 - Melissa Torres, Data Volunteer





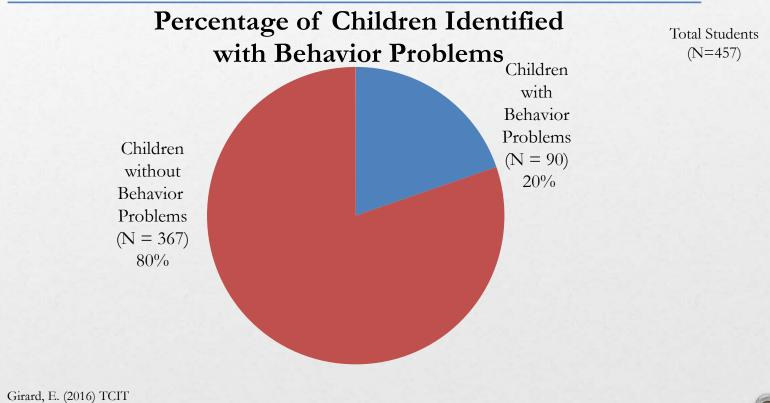
California School Rankings Set the Stage for TCIT...

- We're not doing so hot compared to the nation:
 - Rank 43 out of 51 Overall Rank
 - 37 for school system quality
 - 49 for school safety
 - Rank 1 for highest pupil-teacher ratio
 - 1 of 15 schools with low spending & weak school system
 - 14 schools have high spending & strong school system
 - 22 schools have mixed spending & strong/weak systems





Student Identified Bx Problems





 \bigcirc

TCIT: UC Davis Model Design Essential Highlights

- Conduct Pre-Tx Observation
 - T-DPICS 5 minute coding x 3
 - Teaching, Transition, Free Play
 - SESBI 4 identified students
 - Teacher/Classroom Observation Measure
- 6 Hour Training Workshop
 - CDI "Do & Don't Skills" PRIDE
 - TDI Classroom Bx Mgmt Skills
 - Teachers taught both CDI & TDI skills at the same time
 - No mastery criteria for CDI skills

- 8 sessions on-site coaching (manual x 12)
 - Weekly T-DPICS coding: **Transition only**
 - Live coaching during class with all students
 - Live demonstration of skills by coach for teacher to observe / switch roles
 - Debriefing of session
 - Daily homework discussed
- Conducted Post-Tx Observation

.

- T-DPICS 5 minute coding x3
 - Teaching, Transition, Free Play
- SESBI same identified students
- Teacher/Classroom Observation Measure
- TAI Teacher modified Satisfaction Survey

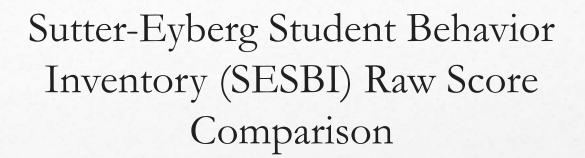


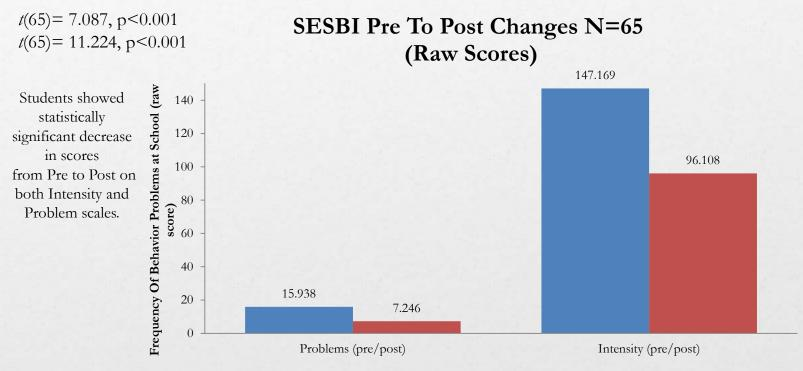
Total Persons Impacted by TCIT 1 cycle 2013 & 1 cycle 2014

- 21 teachers
- 17 assistants
- 20 classrooms
- 134 target students
- 801 total classroom students



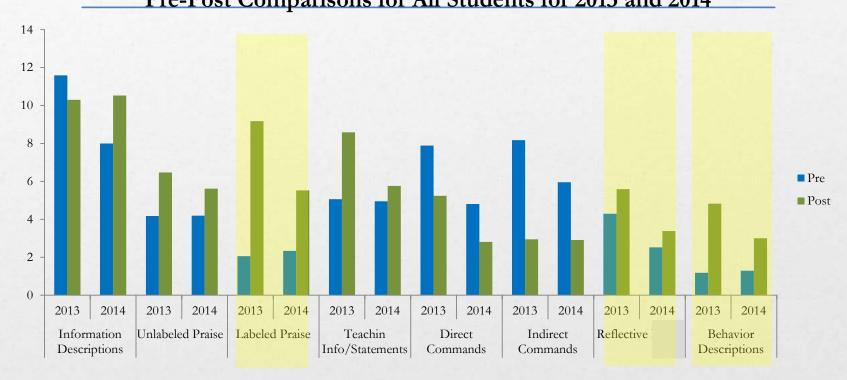


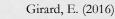






Year to Year Comparisons **T-DPICS** Coding Pre to Post Pre-Post Comparisons for All Students for 2013 and 2014

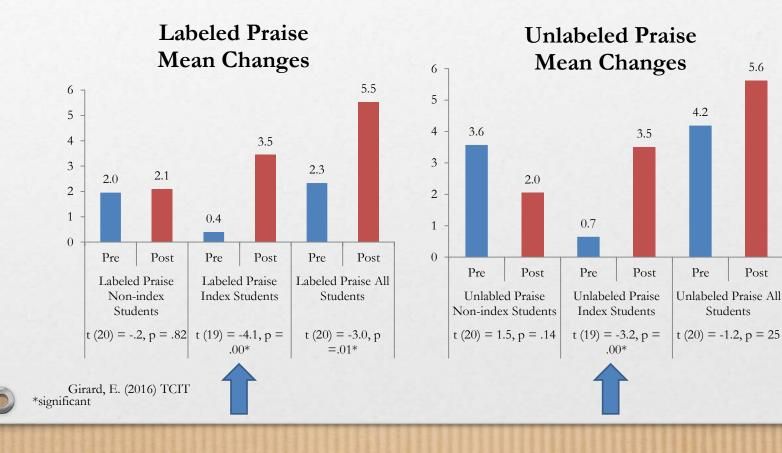




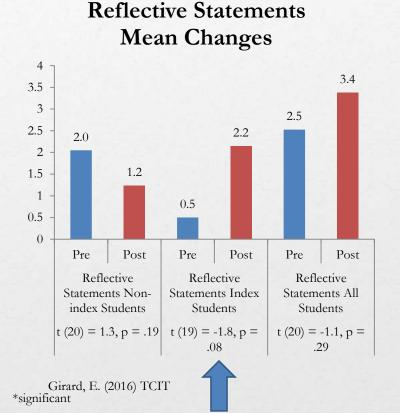
CDI Skills Change Over Training

5.6

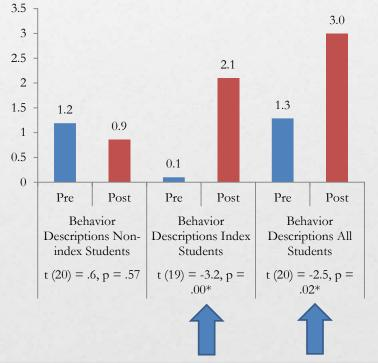
Post



CDI Skills Change Over Training



Behavior Descriptions Mean Changes





Future Plans

- Most recent TCIT cycle included infant class with 18 month old children utilizing the Ages & Stages Questionnaire!
- Add DECA measure completed on each student in class to look at prevention skills with TCIT in addition to decreasing negative behavior of target students with SESBI as currently measured

